


Phone: 800.221.7379 info@bendheim.com

# "Jelly Bean Abyss" Colored Architectural Glass



An	nli	icat	tio	n:
¬Ρ	PI	ıvaı		

Interior, Exterior

### Composition:

Low-iron glass

#### **Approx Dimensions:**

Cut-to-size; max. size = 60" x 120" (1.5 m x 3 m); thickness = 5/16" (8 mm). Available in thicknesses up to 3/4" (19 mm) by special request.

### **Approx Weight:**


4 lb/ft<sup>2</sup> (19.5 kg/m<sup>2</sup>)

### **Safety Options:**

Laminated

#### Maintenance:

Bendheim glass is easy to maintain. We suggest cleaning with warm water and a lint free cloth (terry cloth). Conventional non-abrasive glass cleaners may also be used.





Phone: 800.221.7379 info@bendheim.com

## Testing:

Bendheim safety glass meets the requirements for ANSI Z97.1 & the Consumer Product Safety Commission CPSC 16FR, Part 1201 – Safety Standard for Architectural Glazing Materials.

### **Potential Leed Credit:**

- EA Credit 1: Optimize Energy Performance
- IEQ Credit 8.1: Daylight & Views: Daylight 75% of Spaces
- IEQ Credit 8.2: Daylight & Views: Views for 90% of Spaces




Phone: 800.221.7379 info@bendheim.com


# **Options & Customizations:**



A wide range of custom colors & opacities:



Light-diffusing etched and textured surface options available:



Laminated to

mirror for wall cladding applications Have a project requiring further customization? Please contact your local Bendheim representative to discuss your unique project and vision.